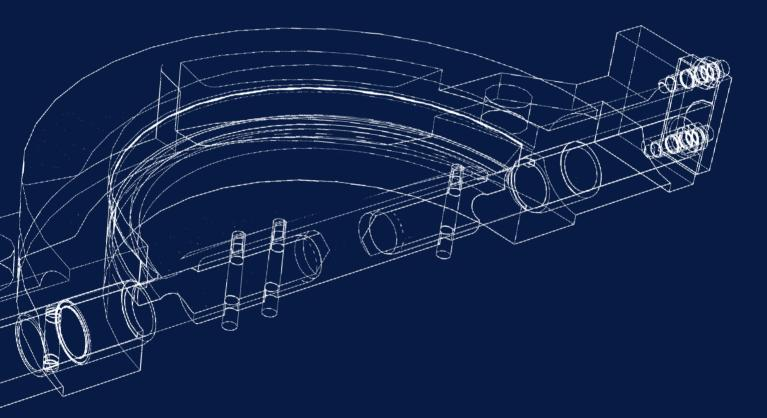


# 8100 and 8200 Series Swing Clear and Step Seat Butterfly Valves



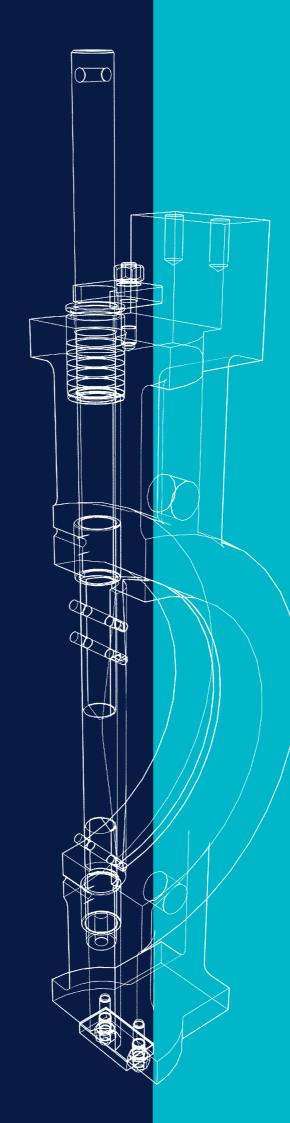


It all flows from expertise.

# Contents

| Introduction         | 01      |
|----------------------|---------|
|                      |         |
| Engineering data     | 02 - 04 |
|                      |         |
| Flow Coefficients Cv | 05      |
|                      |         |
| Dimensions           | 05      |





# $\mathbf{8100}$ 8200 SERIES

Our Swing Clear and Step Seat Butterfly Control Valves are designed to control the flow of liquids and gases for more severe applications typically encountered in chemical and petrochemical applications where a complete tight shut-off is not essential.

Our types of Swing Clear and Step Seat valve bodies include Wafer, Lugged, Double Flanged and Butt Weld Ends. The discs have a streamlined shape which provides minimum resistance to flow and, on larger valve ribs, are incorporated for extra strength. Special clearance is provided between body and disc to prevent seizure in valves used at elevated temperatures.



# Engineering data

# Swing Clear and Step Seat – Design features

- O Designed to control the flow of liquids and gases for more severe applications generally encountered in chemical and petrochemical applications where a complete tight shut-off is not essential
- The 'swing clear' disc which has no contact with the valve body enables the valves to be used with high pressures and a wide range of temperatures
- Seduced leakage can be obtained with our Step Seat valves on limited applications, high and low temperature gasses
- Sizes from 2in (50mm) up to 88in (2200mm)


# Performance benefits

- 𝔆 Low torque
- **O** Maximised Cv
- It is the second abrasion resistance

- Streamlined shape disc which provides minimum resistance to flow and on larger valves ribs are incorporated for extra strength
- Standard pattern valves are generally designed to suit a static maximum pressure up to 10 Bar and pressure differentials depending on valve size and construction
- Heavy pattern valves are for heavy duty services to suit static pressure in excess of 10 Bar and pressure differential depending on valve size and construction
- ♂ Temperature ranges of -196°C up to 1000°C
- Of Available with a range of low noise and anti-cavitation trims

# 8100 Swing Clear **Butterfly Section**

8200 Step Seat **Butterfly Section** 



# Engineering data (Continued)

# End connection sizes/types

2in (50mm) - 88in (2200mm). Wafer, Lugged, Flanged or Butt Weld Ends. For other styles please contact us.

# Valve body ratings

ASME 150 - ASME 2500 EN 1092 PN 10 to PN 400

# **Body configurations**

Wafer, Lugged, Double Flanged and Butt Weld End

# Body face to face dimensions API 609/ISO 5752 & B16.10 with non-standard dimensions

available on request

# Bonnet styles

Standard, low temperature and high temperature

# Standard valve packing Teflon and graphite

# **Trim options**

Anti-Cavitation, contoured trim and baffles

# Anti-Cavitation for Concentric Disc

The 'Anti-Cavitation' trim extends the range-ability of conventional butterfly control valves by ensuring stable and progressively smooth operation in the nearly/semi closed disc position.

Accurate and repeatable inherent flow characteristics can be obtained.

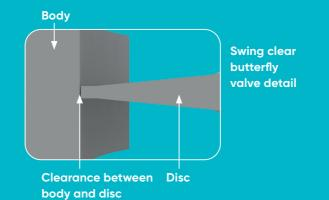
# Baffles

Baffles can be fitted in the outlet of the butterfly valve by extending the face to face to allow free rotation of the valves disc. Integral valve baffles are often fitted in conjunction with a full 'Anti-Cavitation' trim giving a maximum noise attenuation and resistance to cavitation.

### Contoured Disc

The Severn contour disc gives extended range-ability by increasing the turbulence and flow forces around the valve disc. Less complex than the 'Anti-Cavitation' trim, the contour disc gives improved stability where cavitation and noise are not likely to be a problem.

# Swing Clear and Step Seat valve, seat area detail



02 V1.2 8100 and 8200 Series Swing Clear and Step Seat Butterfly Valves

# Seat leakage class

Up to ANSI/FCI 70.2. Class I & II (Swing Clear) up to Class III (step seat)

# **Construction materials**

A wide range of standard materials are available for both the valve pressure containing parts and trim, including carbon and stainless steel, duplex/super duplex, aluminum bronze, titanium and high nickel alloys. Stellite, and other hard facings/coatings are available. For further details on materials please contact us.

### Paint

A wide range of paint finishes are available including enamel, alkyd gloss and various epoxy finishes.

### Clean build

Severn maintains high clean build standards-utilising clean build areas including Oxygen clean and a Ultra High Purity clean room.

### Actuation

We offer a wide range of actuators including pneumatic scotch yoke and rack and pinion, electric, hydraulic, electro hydraulic and manually operated.

### Instruments

A wide range of control instruments are available from Severn including positioners, air-filter regulators, volume boosters, solenoid valves, and lock-up valves.

# Bespoke options

Steam jackets, purge connections, outboard bearings and 3 Way valve options available.

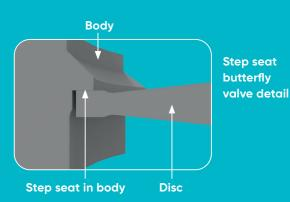
Ø Power generation

Ø Industrial gas

𝗭 Naval marine

# **Applications**

- **O** Cryogenic
- 𝔆 High temperature
- Oil and gas
- **Ø** LNG




# Engineering data (Continued)

# Valve body style options

The 8100 and 8200 series valves are available in 4 basic body styles, Wafer, Lugged and Double Flanged (long and short pattern) and BWE. Special face to face options are available on request.









Lugged

Double Flanged

Butt Weld Ends

Trim options available



Anti-Cavitation Disc

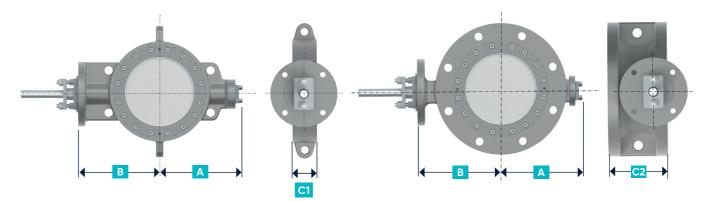


**Contoured Disc** 



Full Baffle

# Dimensions



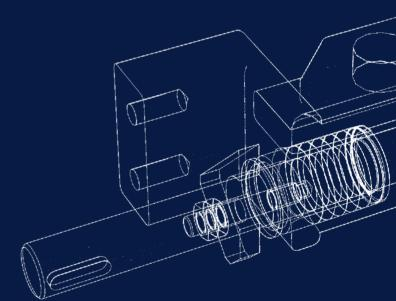
|     | TOV 150#    |     |     |     |     |
|-----|-------------|-----|-----|-----|-----|
|     |             | Α   | В   | C1  | C2  |
|     | 50mm (2")   | 106 | 129 | 52  | 114 |
|     | 80mm (3")   | 123 | 161 | 52  | 114 |
|     | 100mm (4")  | 171 | 169 | 52  | 127 |
| ш   | 150mm (6")  | 201 | 207 | 56  | 140 |
| SIZ | 200mm (8")  | 231 | 247 | 60  | 152 |
|     | 250mm (10") | 270 | 295 | 68  | 165 |
| 0   | 300mm (12") | 290 | 335 | 78  | 178 |
|     | 350mm (14") | 313 | 357 | 78  | 190 |
|     | 400mm (16") | 355 | 385 | 78  | 216 |
|     | 450mm (18") | 390 | 405 | 78  | 222 |
|     | 500mm (20") | 415 | 442 | 78  | 229 |
|     | 600mm (24") | 460 | 515 | 100 | 267 |

# Flow Coefficients Cv

| SIZE     | 0     | 10     | 20      | 30      | 40      | 50      | 60       | 70       | 80       | 90       |
|----------|-------|--------|---------|---------|---------|---------|----------|----------|----------|----------|
| 50       | 0.6   | 2.4    | 8.6     | 17.0    | 29.0    | 48.0    | 74.0     | 106.0    | 148.0    | 184.0    |
| 65       | 1.0   | 3.8    | 13.6    | 27.0    | 47.0    | 77.0    | 119.0    | 173.0    | 242.0    | 297.0    |
| 80       | 1.3   | 5.6    | 17.0    | 35.0    | 64.0    | 107.0   | 176.0    | 282.0    | 442.0    | 550.0    |
| 100      | 2.3   | 9.0    | 28.0    | 61.0    | 111.0   | 184.0   | 294.0    | 423.0    | 552.0    | 606.0    |
| 125      | 3.8   | 13.7   | 44.0    | 97.0    | 175.0   | 285.0   | 463.0    | 685.0    | 940.0    | 1084.0   |
| 150      | 5.3   | 19.6   | 65.0    | 141.0   | 254.0   | 422.0   | 669.0    | 991.0    | 1398.0   | 1635.0   |
| 200      | 9.5   | 36.0   | 126.0   | 265.0   | 469.0   | 773.0   | 1221.0   | 1797.0   | 2527.0   | 2965.0   |
| 250      | 15.0  | 58.0   | 206.0   | 428.0   | 750.0   | 1231.0  | 1935.0   | 2842.0   | 3985.0   | 4819.0   |
| 300      | 21.0  | 87.0   | 307.0   | 630.0   | 1097.0  | 1793.0  | 2814.0   | 4124.0   | 5785.0   | 7119.0   |
| 350      | 27.0  | 107.0  | 381.0   | 787.0   | 1375.0  | 2254.0  | 3540.0   | 5134.0   | 7041.0   | 8515.0   |
| 400      | 36.0  | 142.0  | 514.0   | 1053.0  | 1833.0  | 2997.0  | 4666.0   | 6811.0   | 9311.0   | 11424.0  |
| 450      | 45.0  | 184.0  | 667.0   | 1358.0  | 2356.0  | 3843.0  | 5985.0   | 8725.0   | 12022.0  | 14805.0  |
| 500      | 56.0  | 222.0  | 807.0   | 1651.0  | 2871.0  | 4693.0  | 7350.0   | 10678.0  | 14700.0  | 18375.0  |
| 600      | 88.0  | 338.0  | 1211.0  | 2448.0  | 4235.0  | 6898.0  | 10794.0  | 15645.0  | 21630.0  | 27037.0  |
| 700/28"  | 111.0 | 448.0  | 1620.0  | 3284.0  | 5691.0  | 9273.0  | 14479.0  | 21101.0  | 29253.0  | 36078.0  |
| 750/30"  | 127.0 | 522.0  | 1893.0  | 3842.0  | 6661.0  | 10857.0 | 16936.0  | 24738.0  | 34335.0  | 42105.0  |
| 800/32"  | 145.0 | 591.0  | 2147.0  | 5248.0  | 7527.0  | 12262.0 | 19116.0  | 27916.0  | 38898.0  | 47649.0  |
| 900/36"  | 186.0 | 752.0  | 2741.0  | 5528.0  | 9548.0  | 15540.0 | 24202.0  | 35332.0  | 49245.0  | 60585.0  |
| 1000/40" | 243.0 | 1000.0 | 3510.0  | 7110.0  | 12320.0 | 20100.0 | 31500.0  | 46100.0  | 64500.0  | 77800.0  |
| 1050/42" | 255.0 | 1050.0 | 3685.0  | 7465.0  | 12936.0 | 21105.0 | 33075.0  | 48405.0  | 67725.0  | 81690.0  |
| 1200/48" | 335.0 | 1386.0 | 4920.0  | 9922.0  | 17115.0 | 27930.0 | 43697.0  | 63840.0  | 89460.0  | 109305.0 |
| 1350/54" | 430.0 | 1774.0 | 6334.0  | 12705.0 | 21945.0 | 35700.0 | 55545.0  | 81220.0  | 112320.0 | 138500.0 |
| 1500/60" | 525.0 | 1236.0 | 7665.0  | 15540.0 | 26880.0 | 43837.0 | 68607.0  | 100205.0 | 139315.0 | 174200.0 |
| 1650/66" | 636.0 | 2614.0 | 9408.0  | 19005.0 | 32865.0 | 53445.0 | 83370.0  | 122000.0 | 170000.0 | 210100.0 |
| 1800/72" | 760.0 | 3223.0 | 11445.0 | 22890.0 | 39375.0 | 64050.0 | 100065.0 | 145980.0 | 197020.0 | 252100.0 |

\*Note - Typical Cv Values Only

|     | TOV 300#    |     |     |     |     |
|-----|-------------|-----|-----|-----|-----|
|     |             | Α   | В   | C1  | C2  |
|     | 50mm (2")   | 106 | 129 | 52  | 114 |
|     | 80mm (3")   | 123 | 161 | 60  | 114 |
|     | 100mm (4")  | 186 | 210 | 52  | 127 |
| ш   | 150mm (6")  | 220 | 245 | 70  | 140 |
| SIZ | 200mm (8")  | 235 | 270 | 78  | 152 |
|     | 250mm (10") | 327 | 317 | 92  | 280 |
|     | 300mm (12") | 380 | 375 | 110 | 178 |
|     | 350mm (14") | 395 | 385 | 130 | 190 |
|     | 400mm (16") | 455 | 460 | 115 | 216 |
|     | 450mm (18") | 465 | 465 | 160 | 222 |
|     | 500mm (20") | 505 | 510 | 160 | 229 |
|     | 600mm (24") | 570 | 270 | 180 | 267 |





**Gloucester UK (HQ)** Olympus Park, Quedgeley, Gloucester, GL2 4NF.

T: +44 (0)845 223 2040 E: sales@severnvalve.com evern India (Unit 1)

96 & F97, SIPCOT Industrial Park rrungattukottai, Chennai, āmilnadu, India - 602 117.

T: +91 44 4710 4200 E: sales@severnvalve.com

### Severn India (Unit 2)

A-50, SIPCOT Industrial Growth Centre, Oragadam, Chennai -Tamilnadu, India - 602105

**T:** + 044 67123200 **E:** sales@severnvalve.com Centre of Engineering Excellence Crossley Mills, Dean Clough, Halifax, HX3 5AX

**T:** +44 (0)845 6070 710 **E:** sales@severnvalve.com

# www.severnvalve.com

Our policy is one of continuous improvement and we reserve the right to modify these specification details without notice.